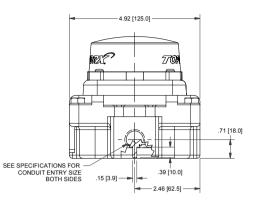
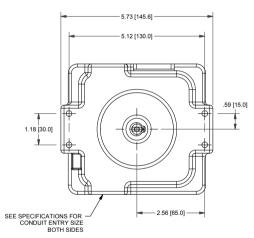
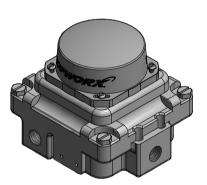
- ADD 2.50 [63.5] IN HEIGHT TO ALLOW FOR REMOVAL OF LID TOPHYORES 4.59 [116.7] .19 [4.8] - 2.87 [72.8] ---







CLOSED

MODEL NUMBER

TXP-L22GNMM

PRODUCT LINE

Switchbox TXP and TXS

SPECIFICATIONS

Enclosure Tropicalized Aluminum

Bus/Sensor (2) GO Switches SPDT hermetically

Area Classification Non-incendive

Standard 90° Green OPEN, Red CLOSED Visual Display

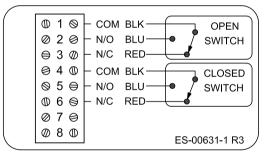
Shaft NAMUR Conduit Entries (2) M20

O-Rings Silicone Pilot No pilot option

Spool Valve No spool valve option Valve Cv No valve Cv option No manual override option Manual Override

Regional Certification No regional cert option N Switch No N Switch

WIRING DIAGRAM





Current as of February 25, 2020 - Subject to change without notice.

TOPWORX

3300 Fern Valley Road Louisville, KY 40213

(502)969-8000 PH (502)969-5911 FAX www.topworx.com







Cl I Div 2, Grps A-D; Cl II Div 2, Grps F-G; -50°C \leq Ta \leq 60°C; Type 4 Ex nC IIC T6 Gc; -65°C \leq Ta \leq 55°C Ex tc IIIC T75°C Dc; -50°C \leq Ta \leq 55°C; IP66/67 SWITCH: SPDT 4A/120VAC; 3A/24VDC Hermetically Sealed







